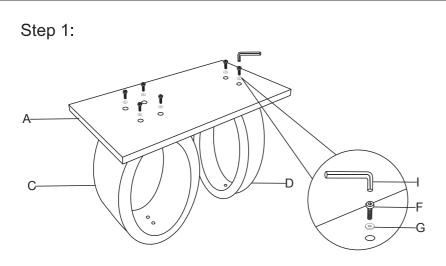
ASSEMBLY INSTRUCTION

Model: D1628DT

Description : Dining Table

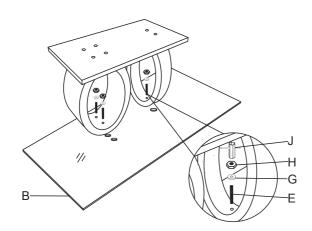
Thank you for purchasing this quality product. Be sure to check all packing material carefully for small parts that may have come loose inside the carton during shipment.



PART LIST :					
No.	Description		Diagram		Quantity
Α	Table base				1
в	Table glass top		• • •		1
С	Table leg			Ø	1
D	Table leg	eg		Ũ	1
HARDWARE LIST :					
No.	Description	Diagram		Size	Quantity
Е	Stud			M8x60mm	3
F	Bolt	()		M8x45mm	6
G	Flat washer	0		Ø8x18x1.5mm	9
н	Nut			M8	3
I	Allen key	Ĺ		M5	1
J	Socket Spanner			M8	1

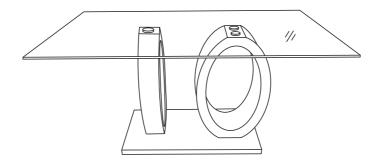
Firstly, fix the table leg with table base but do not fully tighten the bolt(F).

Step 2:



Assemble table glass top with table leg but do not fully tighten the bolt(E).

Finished



Finally, lean the table with extra care and tighten the bolt.(E&F).

Made In China

