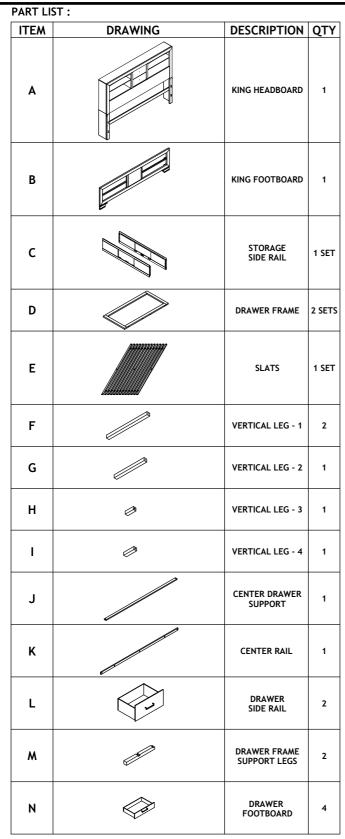
ASSEMBLY INSTRUCTION

MODEL NO: JORDYN - WHITE / GREY - KB - HB - STORAGE & LIGHTDESCRIPTION: QUEEN STORANGE HEADBOARD W/LIGHTJORDYN - WHITE / GREY - KB-QB - FB & SR DRAWER 1QUEEN STORANGE FOOTBOARD W/FRAME & SLATSJORDYN - WHITE / GREY - KB/QB - FB & SR DRAWER 2K/QUEEN 2PCS FOOTBOARD DRAWER & 1PC SIDE RAILS DRAWERJORDYN - WHITE / GREY - KB/QB - SR & CENTER STORAGEK/QUEEN 2PCS FOOTBOARD DRAWER & 1PC SIDE RAILS DRAWERK/QUEEN 2PCS FOOTBOARD DRAWER & 1PC SIDE RAILS DRAWERK/QUEEN 2PCS FOOTBOARD DRAWER & 1PC SIDE RAILS DRAWERJORDYN - WHITE / GREY - KB/QB - SR & CENTER STORAGEK/QUEEN 2PCS FOOTBOARD DRAWER & 1PC SIDE RAILS DRAWER

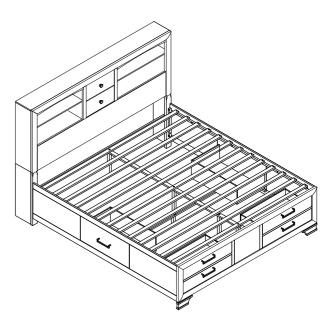
HARDWARE LIST :

Thank you for purchasing this quality product. Be sure to check all packing material carefully for small parts that may have come loose inside the carton during shipment.



ITEAA						
ITEM	DRAWING	DESCRIPTION	QTY			
0	O	JCBC SCREW (M6 x 35mm)	22			
Р	Ø	SPRING WASHER (M8)	22			
Q	0	FLAT WASHER (M8 x 18mm)	22			
R		ALLEN KEY (M4 x 65mm)	1			
S		PANHEAD SCREW (M4 x 32mm)	26			
т		Ø8 x 30mm	8			
U		SCREW DRIVER(*)	1			

(*) The manufacturer does not provide ITEM U



COMPLETED QUEEN BOOKCASE HEADBOARD

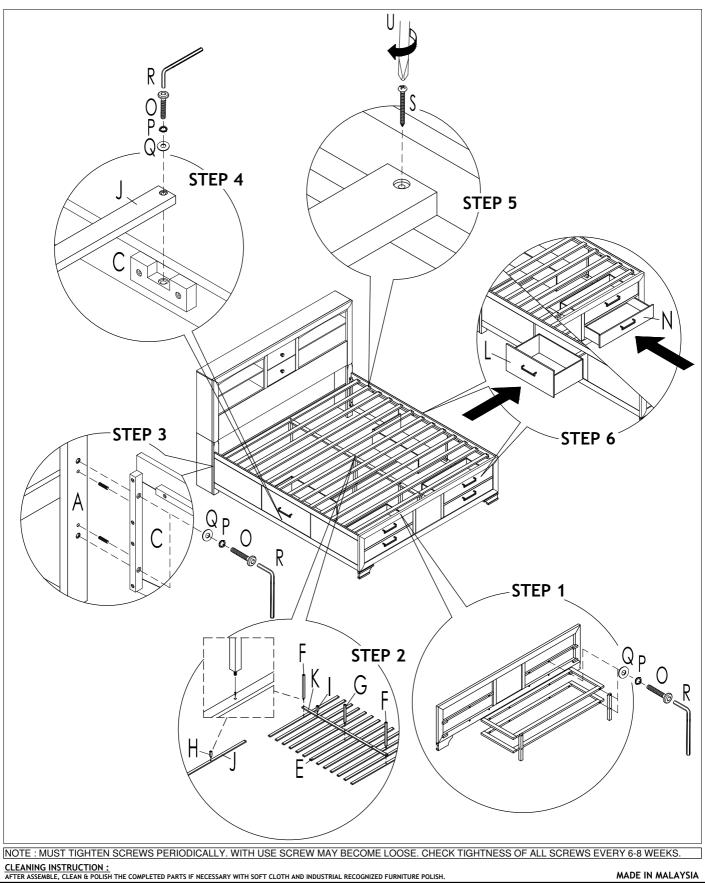
NOTE : MUST TIGHTEN SCREWS PERIODICALLY. WITH USE SCREW MAY BECOME LOOSE. CHECK TIGHTNESS OF ALL SCREWS EVERY 6-8 WEEKS. CLEANING INSTRUCTION : AFTER ASSEMBLE, CLEAN & POLISH THE COMPLETED PARTS IF NECESSARY WITH SOFT CLOTH AND INDUSTRIAL RECOGNIZED FURNITURE POLISH.

ASSEMBLY INSTRUCTION

MODEL NO: JORDYN - WHITE / GREY - KB - HB - STORAGE & LIGHT JORDYN - WHITE / GREY - KB - FB - FRAME & SLATS JORDYN - WHITE / GREY - KB/QB - FB & SR DRAWER 1 K/QUE JORDYN - WHITE / GREY - KB/QB - FB & SR DRAWER 2 K/QUE JORDYN - WHITE / GREY - KB/QB - SR & CENTER STORAGE

LIGHT DESCRIPTION: QUEEN STORANGE HEADBOARD W/LIGHT QUEEN STORANGE FOOTBOARD W/FRAME & SLATS K/QUEEN 2PCS FOOTBOARD DRAWER & 1PC SIDE RAILS DRAWER K/QUEEN 2PCS FOOTBOARD DRAWER & 1PC SIDE RAILS DRAWER K/QUEEN SIDE RAIL & CENTER STORAGE

Thank you for purchasing this quality product. Be sure to check all packing material carefully for small parts that may have come loose inside the carton during shipment.



ASSEMBLY INSTRUCTION

MODEL NO: JORDYN - WHITE / GREY - KB - HB - STORAGE & LIGHT

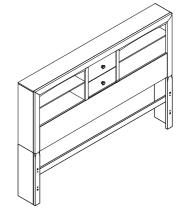
DESCRIPTION: KING HEADBOARD W / LIGHT

Thank you for purchasing this quality product. Be sure to check all packing material carefully for small parts that may have come loose inside the carton during shipment.

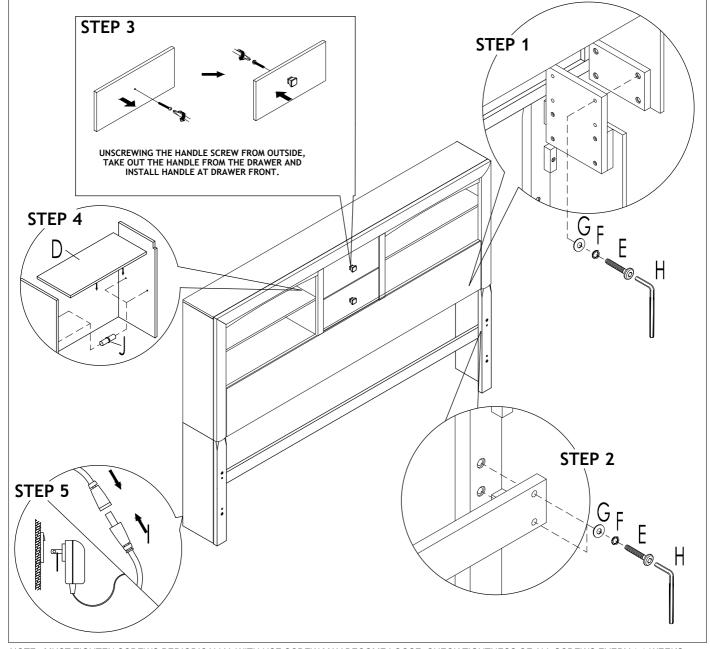
PART LIST ·

PART LIST :						
ITEM	DRAWING	DESCRIPTION	QTY			
A		KING HEADBOARD	1			
В		LEFT HEADBOARD LEG	1			
с	Ĵ	RIGHT HEADBOARD LEG	1			
D	\bigcirc	SHELF	2			

HARDWARE LIST :						
ITEM	DRAWING	DESCRIPTION	QTY			
Е	Ø	JCBC SCREW (M6 x 35mm)	12			
F	0	SPRING WASHER (M8)	12			
G	0	FLAT WASHER (M8 x 18mm)	12			
Н	\rangle	ALLEN KEY (M4 x 65mm)	1			
I	J	ADAPTER (12V / 1.0A)	1			
J	a p	SHELF SUPPORT	8			
к		SCREW DRIVER(*)	1			
(*) The manufacturer does not provide ITEM K						



COMPLETED KING BOOKCASE HEADBOARD



NOTE : MUST TIGHTEN SCREWS PERIODICALLY. WITH USE SCREW MAY BECOME LOOSE. CHECK TIGHTNESS OF ALL SCREWS EVERY 6-8 WEEKS CLEANING INSTRUCTION : AFTER ASSEMBLE, CLEAN & POLISH THE COMPLETED PARTS IF NECESSARY WITH SOFT CLOTH AND INDUSTRIAL RECOGNIZED FURNITURE POLISH.