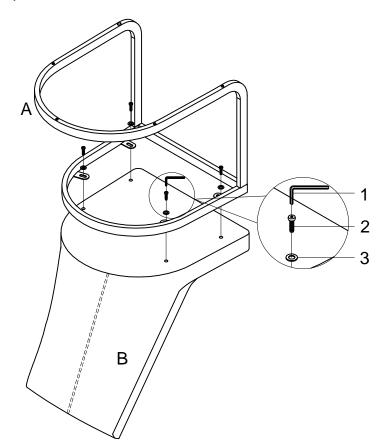
ASSEMBLY INSTRUCTION

Model :D1067DC Description : Dining Chair

Thank you for purchasing this quality product. Be sure to check all packing material carefully for small parts that may have come loose inside the carton during shipment.

Step 1:



PART LIST:

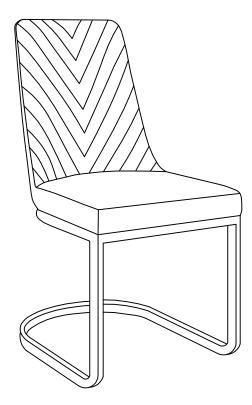
NO.	Description	Diagram	Quantity
Α	Leg	B	1pcs
В	Seat		1pcs

HARDWARE LIST:

NO.	Description	Diagram	Size	Quantity
1	Allen key		#5	1pcs
2	Bolt	P	M6x15	4pcs
3	Flat washer	0	6x18x1.5	4pcs

Fix the chair leg to the chair seat with Bolt (2) and Flat washer (3) by the Allen key (1).

Step 2: Finished



Made In China

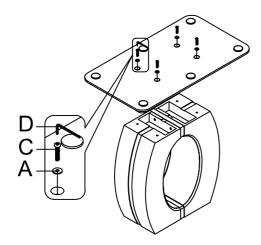
ASSEMBLY INSTRUCTION

Model:D894DT

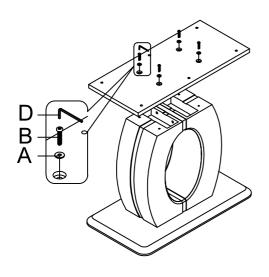
Description:[Dining Table]

Thank you for purchasing this quality product.Be sure to check all packing material carefully for small parts that may have come loose inside the carton during shipment

Step 1:



Step 2:



PART LIST:

No.	Description	Diagram	Quantity
Е	MDF Top		1
F	Support		1
G	Table Leg		1
Н	BASE		1

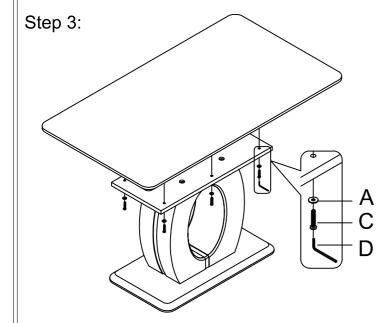
HARDWARE LIST:

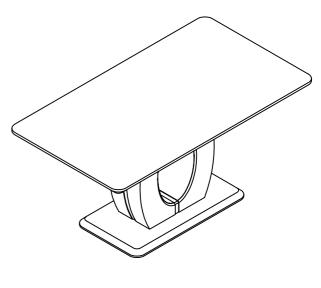
No.	Description	Diagram	Size	Quantity
Α	Flat washer	0	¢22*1.5mm	14
В	Bolt		M8*40mm	4
С	Bolt		M8*50mm	10
D	Allen key		M8	1

Note:

(1) Straight Allen Key(A) is for use with a power drill

Finished





Made In China